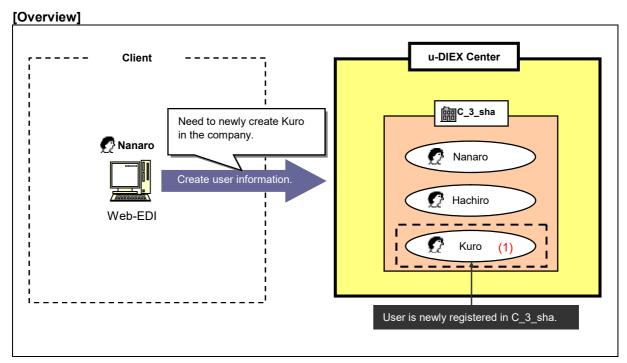
# 7.2.4 Create user information

## [Function explanation]

## [Function outline]

Creates the user of logon user's company.



<sup>\*</sup>This overview indicates the following process: Nanaro, a Company administrator creates Kuro, a new user in the same company.

## [Main function]

#### (1) Create user information.

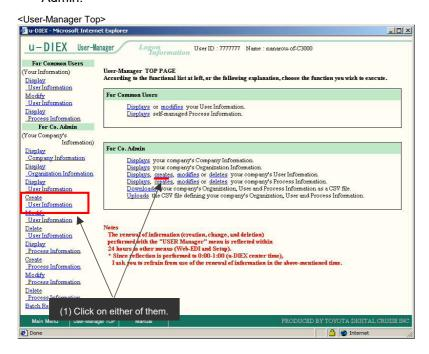
The user can be newly created in the company that logon user belongs.

### [Operating explanation with the screens]

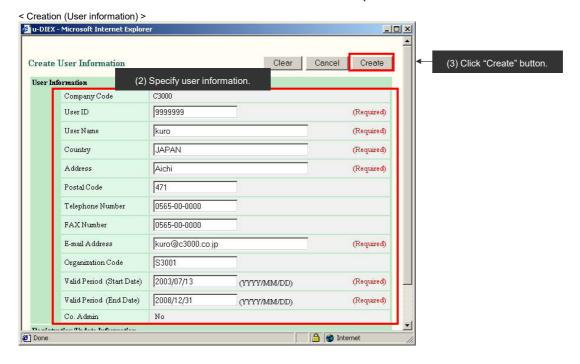
Explains the procedure for creating user information in the overview by using Web-EDI screen.

### -Create user information in the logon user's company.

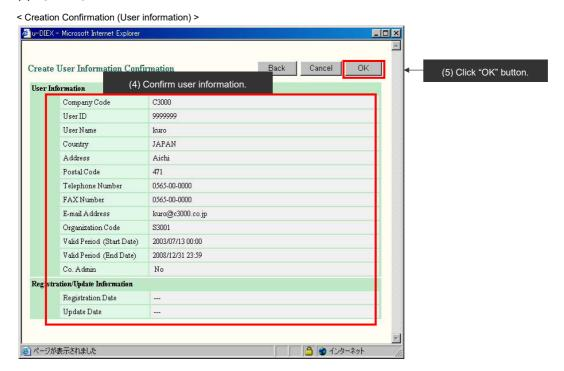
(1) Click on "Create User Information" or "Creates your company's User Information" for Co. Admin.



- (2) Input user information being created.
- (3) Click "Create" button after user information has been specified.



- (4) Confirm the specified user information.
- (5) Click "OK" button after user information has been confirmed.



(6) Creation results of user information is displayed.

